

Quilt is 42" x 421/2".

Fabric Requirements

Whale: 1 yard (1373-11)

#### Background:

7 assorted 10" x width of fabrics (1354-20, 1370-17, 1371-12, 1371-16, 1372-15, 1373-16, 1373-22)

**Binding:** <sup>1</sup>/<sub>2</sub> yard (1350-12)

Backing: 25% yards

Fusible Web

Navy 6-strand embroidery floss

3-1/2" navy buttons


Featured fabric is More Hearty Good Wishes by Janet Clare for Moda



modra

M O D A F A B R I C S . C O M Web Pattern by Janet Clare for Moda





Quilt is 42" x 421/2".

JOLLY WHALES

BY JANET CLARE

moda

# JOLLY WHALES BY JANET CLARE

Quilt is 42" x 42<sup>1</sup>/<sub>2</sub>".

Fabric Cutting

#### Background

From EACH of the 7 assorted 10" x width of fabrics cut 1-9" x width of fabric strip

## Binding

 $5-2\frac{1}{2}$ " x width of fabric strips

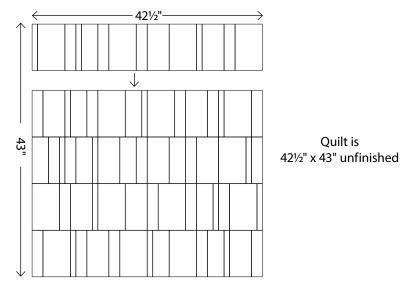
Sew the 5 strips end to end to make the binding.

Use 1/4" seams and press in the direction of the arrows. Construction

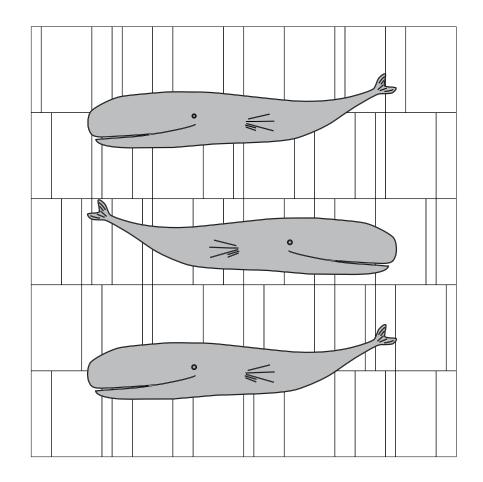
### Quilt background

L Cut a variety of different width rectangles from the assorted 9" x width of fabric strips. (example: 9" x 3<sup>1</sup>/<sub>2</sub>", 9" x 2<sup>1</sup>/<sub>2</sub>", 9" x 5<sup>1</sup>/<sub>2</sub>", etc)

Arrange and sew 5 rows of varying width rectangles. If necessary, trim  $\angle$  the row width to 42<sup>1</sup>/<sub>2</sub>" unfinished. Join the 5 rows.

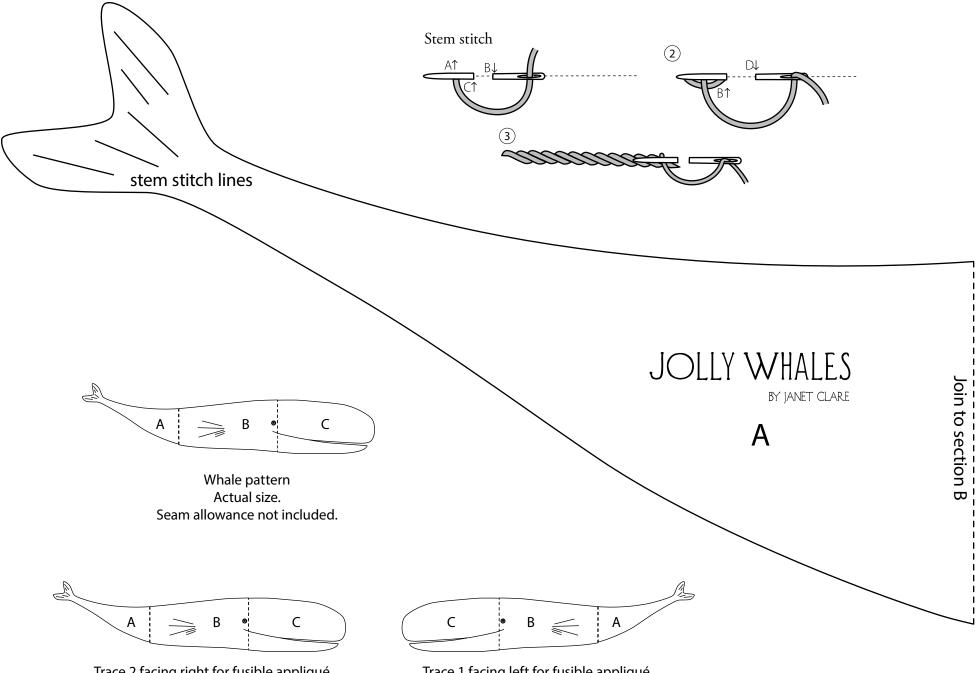


 $3\,$  Appliqué. Prepare three whales. Trace the patterns onto fusible web and press in place on the pieced background. Reverse the middle whale for variety. Take care when you are positioning the whales as once they have been pressed you cannot move them.



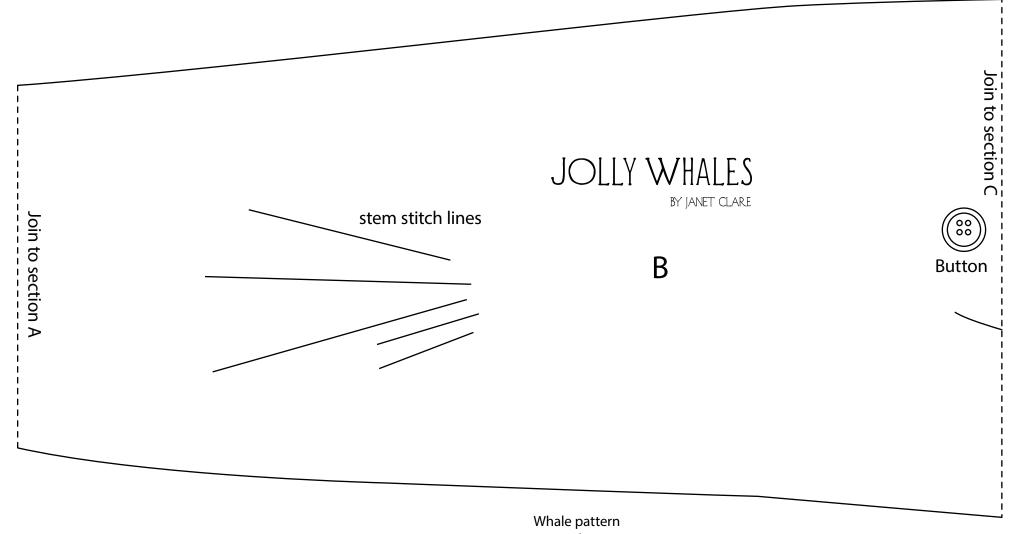
Stem stitch the lines on the whales and add the button eyes. 4 Stem stitch the lines of the winder and Layer, quilt and bind. Admire! Show everyone your lovely quilt and never, ever point out your mistakes!

moda

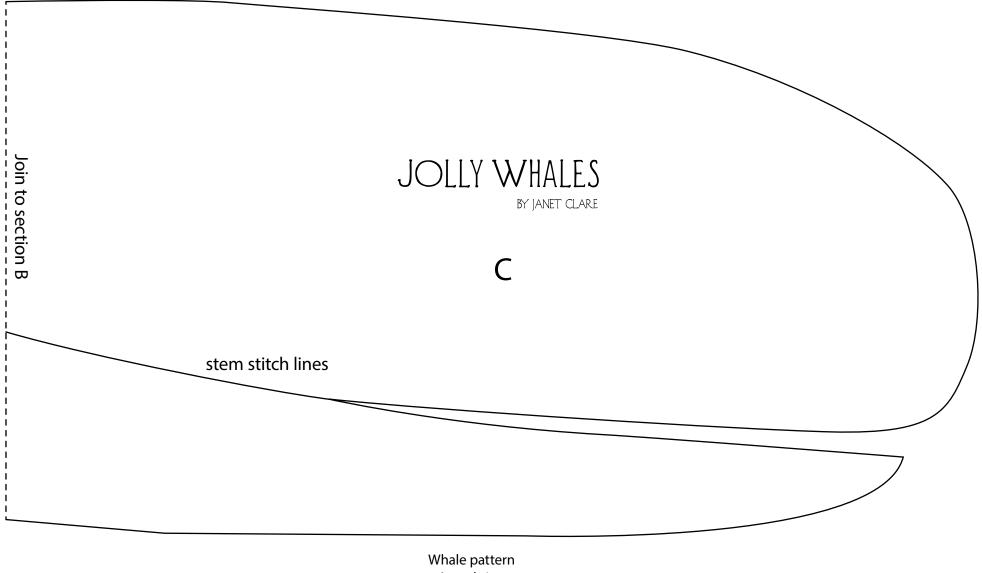


Trace 2 facing right for fusible appliqué.

Trace 1 facing left for fusible appliqué.



Actual size. Seam allowance not included.



Whale pattern Actual size. Seam allowance not included.