

AUSTRALIA

SOFT TOY PATTERNS

Collection of 50+ designs • Easy to follow Instructions



Pauline McArthur
Australian Soft Toy Designer



Distributed by Tiffanies Treasures Auckland, New Zealand Ph +64-9-477 0155

email - <u>sales@tiffaniestreasures.co.nz</u> <u>www.tiffaniestreasures.co.nz</u>



Hi, I'm Pauline McArthur,
the Australian soft toy designer behind the Funky Friends Factory.
When people ask me HOW the Funky Friends Factory got started...
I say that it I began with a BUNNY!
You see, I began making 'Baby-safe Bunnies' for all my friends' newborn babies with sewn on faces and no chewable, choke-able bits.
They were so popular that I moved on to

mass-production (that's where the 'factory' bit comes from!)

Over the years it's been a great joy for me to see other people make and sew toys using my toy patterns!

I hope you enjoy my little critters as much as I do...













Happy Sewing! (Pauline McArthur) Australian Soft Toy Designer



www.funkyfriendsfactory.com



FF01



FF02




FF03



FF04



FF05



FF06



FF07



FF08



FF09




FF10



FF11




FF12






FF13



FF14



FF15




FF16



FF17



FF18



FF19



FF20



FF21




FF22



FF23



FF24





FF25




,

Soft Toy Patterns Easy to follow Instructions Australian designer – Pauline McArthur

FF27







FF28

Sparkles SEAHORSE

funky friends factory


Baby BUNNY

funky friends factory

FF29




FF31




CROCODILE Steve



FF34









FF37



FF38



FF39



FF40



FF41




FF42



FF43



FF44



FF45




FF46



FF47



FF48






FF49



FF50



FF51



FF52



FF53



FF54



FF55



FF56



FF57



FF58



FF59



Meet

BUTT®NS the BEST DRESSED Bear

funky friends factory





FF61

Igor Iguana



funky friends factory

FF64

Mango The Meerkat



FF67
Ozzie the Octopus



funky friends factory




FF62
Meet
Kiki Koala

FF65
Mickey Moose



FF68
Rascal Racoon






FF63
Lily The Ladybug



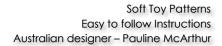
funky friends factory

Oscar the Otter
















FF75





FF77



FF



FF

funky friends factory

FF



FF

FF



funky friends factory

FF

FF

FF





funky friends factory



Toy-making TIPS & TUTORIALS

How to Make Baby-Safe Eyes for memory bears and soft toys Click Here to follow the post in details

Are you sewing a baby's first toy, baby gift, or baby shower gift? Do you want to know how to sew a homemade soft toy or memory bear with eyes that are safe for a teething baby or toddler? This post is all about baby-safe eyes for your homemade toys and memory bears! You'll find lots of examples and fun photos of baby-safe eyes, plus tips to make the process easier.

Turn a baby receiving blanket into a cute custom toy keepsake!

Some WILDLY popular toys to sew from blankets!
This sweet Fifi Fox was sewn by Pamela Beverley Cutchin.
She has embroidered the eyes to make this fox toy
completely baby-safe. The baby's name fits on the tummy
area and the birth stats are on the feet. Check all the pieces
of the pattern for an area to fit embroidery...not just the tummy!

This cute Heather Hippo was sewn by Tina Jesee. I think those eyelashes give this hefty animal such a sweet, delicate look! The bow, ears, and feet were made from the newborn hat and the toy from the hospital receiving blanket.

The best dog sewing patterns for plush toys, memory toys, keepsakes & beginners! Everyone loves a cute stuffed doggy, NOT just kids













Australian Designer • Collection of 50+ designs • Easy to follow Instructions







Start Making Now















FUNKY FRIENDS FACTORY SOFT TOY PATTERNS

Australian Designer • Collection of 50+ designs • Easy to follow Instructions





Distributed by Tiffanies Treasures Auckland, New Zealand Ph +64-9-477 0155

email – <u>sales@tiffaniestreasures.co.nz</u> <u>www.tiffaniestreasures.co.nz</u>